

CytoDrop® Slides for Metaphase Chromosome Analysis

Provides Reliable, Uniform Sample Spreading Without Cleaning or Pretreatment



CytoDrop Slides are provided ready-to-use in packs of 50.

CytoDrop Slides are specially manufactured to provide a uniformly wettable surface, for even spreading of samples edge to edge, every time. No more "bad" slides where samples pool or form rivulets. The wettability of each lot is measured with a surface analyzer and checked for uniform sample flow using the Scorpion[™] Slide Preparation Robot.


CytoDrop Slide packs are sealed to keep out moisture and are provided ready-to-use without pre-wetting or cleaning. Unopened slide packs retain uniform wettability for > 12 months.

For Research Use Only

ORDERING INFORMATION		CATALOG #
CytoDrop Slides for Metaphase Chromosome Analysis, 50/pk.		2060-01-1
SPECIFICATION	DESCRIPTION	
Slides per pack	50	
Slide Dimensions	3.0 x 1.0 x 0.4 inches (75.5 x 25.5x1.0 mm)	
Shipping Weight	9 oz (250 g)	
Shipping Carton	13 x 9 x 7 inches (33 x 22 x 17 cm)	
Surface Wettability	Contact angle of water < 15 degrees	
RELATED PRODUCT	DESCRIPTION	
Scorpion™ Slide Preparation Robot	Automates slide preparation for G-banding and FISH.	
Little Dipper [®] Processor	Automates G-banding and FISH slide processing.	

Slide Highlights:


- Reliable and uniform sample spreading
- Every slide a "good" slide; no slides stuck together
- Ready-to-use out of the box
- Drop samples without pre-wetting
 - No cleaning or pretreatment needed
 - Each lot tested for wettability




Cells spread evenly edge to edge, every time.



Packs are sealed to keep out moisture.



The Scorpion[™] Slide Preparation Robot and Little Dipper[®] Processor automate setup and G-Banding of CytoDrop Slides.



G-Banding Method Sheet available.

SciGene · 1287 Reamwood Avenue, Sunnyvale, CA 94089 USA · Tel 408-733-7337 · Fax 408-733-7336 · sales@scigene.com